### Harmonizing perioperative open datasets using the OMOP-CDM via LLM and LangChain

Hyeonsik Kim<sup>1</sup>, Hyeonhoon Lee<sup>2,3</sup>, DongHyuk Lee<sup>3</sup>, Hyung-Chul Lee<sup>1,2,3</sup>

<sup>1</sup> Department of Interdisciplinary Program in Medical Informatics, Seoul National University <sup>2</sup> Department of Anesthesiology and Pain Medicine, Seoul National University College of Medicine, Seoul National University Hospital

<sup>3</sup> Department of Data Science Research, Innovative Medical Technology Research Institute, Seoul National University Hospital



This research was supported by a grant of the Korea Health Technology R&D Project through the Korea Health Industry Development Institute (KHIDI), funded by the Ministry of Health & Welfare, Republic of Korea (grant number: RS-2024-00403047, RS-2024-00439677)

# **Trends in Medical Data Science**

### **Open Dataset**

- Publicly Available Datasets
- Open Source, Collaborations
- ICU Datasets
  - MIMIC (MIT, US)
  - K-MIMIC (SNUH, Korea)
  - elCU-CRD (MIT, US)
  - AmsterdamUMCdb (Ams Univ, Netherland)
  - HiRID (Bern Univ, Switzerland)
  - SICdb (Salzburg Univ, Austria)
- Perioperative Datasets
  - VitalDB, INSPIRE (SNUH, Korea)
  - MOVER (UC Irvine, US)

### **Federated Network**

- Distributed, Restricted Data
- Moving Models and Queries
- Common Data Model: OMOP-CDM
- Research Networks
  - OHDSI Network
  - Research Border Free Zone
- Platforms
  - Mayo Clinic Platform (US)
  - FeederNet (47 hospitals, 57M pts, Korea)

# **Perioperative Open Datasets**

### Vital DB

- Seoul National University Hospital, Korea, 2016-2017
- 6,388 surgeries, 6,090 patients
- High resolution waveform data, clinical information

### INSPIRE

- Seoul National University Hospital, Korea, 2011-2020
- 131k surgeries, 100k patients (random 50% of all cases)
- EMR data of perioperative periods

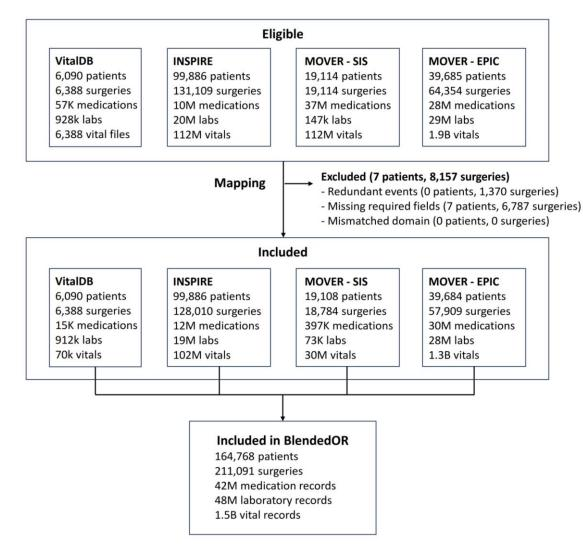
### **MOVER**

- University of California, Irvine Medical Center, US, 2015-2022
- 83k surgeries, 59k patients
  - MOVER-SIS : 19k surgeries, 19k patients
  - **MOVER-EPIC** : 40k surgeries, 64k patients
- EMR data, high-fidelity waveform data

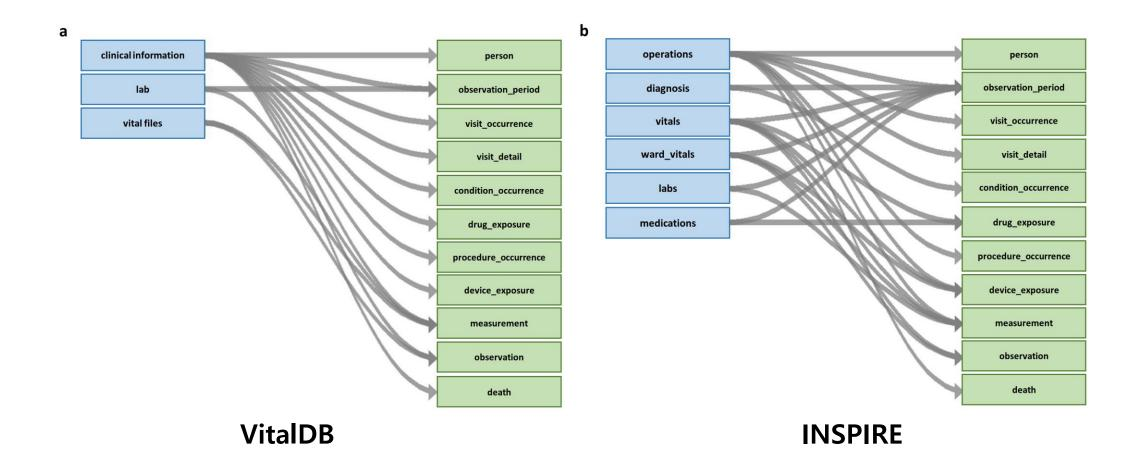


INSPIRE, Informative Surgical Patient dataset for Innovative Research Environment; MOVER, Medical Informatics Operating Room Vitals and Events Repository

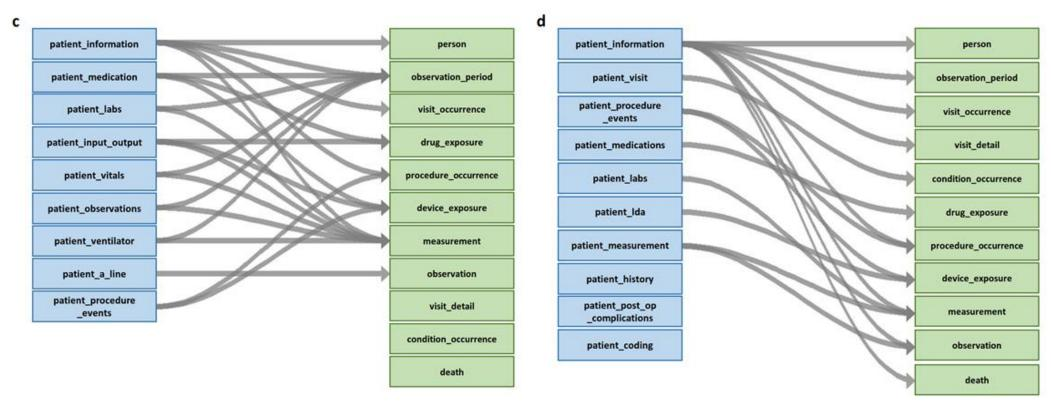
## Flowchart



# **ETL : Field Mapping**



# **ETL : Field Mapping**



**MOVER-SIS** 

### **MOVER-EPIC**

# **ETL : Concept Mapping**

| Concept Domain                    | VitalDB          | INSPIRE               | MOVER-SIS              | MOVER-EPIC                     | Standard Vocabulary      |
|-----------------------------------|------------------|-----------------------|------------------------|--------------------------------|--------------------------|
| Procedure                         | Free text        | ICD-10-PCS            | Free text              | Free text                      | ICD-10-PCS               |
| Number of texts                   | 359              | 0                     | 16,281                 | 1,768                          |                          |
| Condition                         | Free text *      | ICD-10-CM             | NA                     | ICD-9-CM, free<br>text         | SNOMED (+ICD-10-CM)      |
| Number of texts                   | 842              | 0                     | 0                      | 10,073                         |                          |
| Drug                              | Free text *      | Free text, ATC *      | Free text *            | CPT, free text *               | RxNorm, RxNorm Extension |
| Number of texts<br>Route<br>Units | 11<br>NA<br>NA   | 59<br>Free text<br>NA | 211<br>NA<br>Free text | 4344<br>Free text<br>Free text | SNOMED<br>UCUM           |
| Device                            | Free text        | Free text *           | Free text *            | Free text *                    | SNOMED                   |
| Number of texts                   |                  | 11                    | 14                     | 97                             |                          |
| Measurement,<br>Observations      | Free text *      | Free text *           | Free text *            | LOINC, free text               | loinc, snomed            |
| Number of texts<br>Units          | 242<br>Free text | 126<br>Free text      | 56<br>NA               | 121<br>Free text               | UCUM                     |

## Results

| Table                       | VitalDB    | INSPIRE     | MOVER-SIS  | MOVER-EPIC    | Total         |
|-----------------------------|------------|-------------|------------|---------------|---------------|
| Person                      | 6,090      | 99,886      | 19,108     | 39,684        | 164,768       |
| <b>Observation Period</b>   | 6,090      | 99,886      | 19,108     | 39,682        | 164,766       |
| Visit Occurrence            | 6,090      | 126,673     | 19,108     | 52,385        | 204,256       |
| Visit Detail                | 4,990      | 14,188      | NA         | 18,435        | 37,613        |
| <b>Condition Occurrence</b> | 6,134      | 2,209,021   | NA         | 100,069       | 2,315,224     |
| Drug Exposure               | 14,549     | 12,040,789  | 396,595    | 29,568,720    | 42,020,653    |
| Procedure Occurrence        | 6,388      | 128,010     | 48,990     | 117,926       | 301,314       |
| Device Exposure             | 481        | 376,978     | 11,045     | 329,575       | 718,079       |
| Measurement                 | 67,245,344 | 122,487,072 | 30,059,576 | 1,235,132,946 | 1,429,824,103 |
| Observation                 | 3,367,303  | 777,850     | 2,947      | 104,433,032   | 108,581,132   |
| Deaths                      | 48         | 933         | NA         | 420           | 1,401         |

## Validation : Data Quality Dashboard

#### VITALDB

а

DataQualityDashboard Version: 2.6.1 Results generated at 2024-10-10 14:16:02 in 4 mins

|              |      | fication |       |        | Va   | lidation |       | Total  |      |      |       |                   |
|--------------|------|----------|-------|--------|------|----------|-------|--------|------|------|-------|-------------------|
|              | Pass | Fail     | Total | % Pass | Pass | Fail     | Total | % Pass | Pass | Fail | Total | % Pass            |
| Plausibility | 400  | 5        | 405   | 99%    | 290  | 1        | 291   | 100%   | 690  | 6    | 696   | 99%               |
| Conformance  | 509  | 1        | 510   | 100%   | 64   | 0        | 64    | 100%   | 573  | 1    | 574   | 100%              |
| Completeness | 269  | 4        | 273   | 99%    | 10   | 0        | 10    | 100%   | 279  | 4    | 283   | 99%               |
| Total        | 1178 | 10       | 1188  | 99%    | 364  | 1        | 365   | 100%   | 1542 | 11   | 1553  | <mark>99</mark> % |

577 out of 1542 passed checks are Not Applicable, due to empty tables or fields. 4 out of 11 failed checks are SQL errors.

Corrected pass percentage for NA and Errors: 99% (965/972).

#### b

#### INSPIRE

DataQualityDashboard Version: 2.6.1 Results generated at 2024-10-10 13:35:54 in 7 mins

|              |      | ification |       |        | Va   | lidation |       | Total  |      |      |       |             |
|--------------|------|-----------|-------|--------|------|----------|-------|--------|------|------|-------|-------------|
|              | Pass | Fail      | Total | % Pass | Pass | Fail     | Total | % Pass | Pass | Fail | Total | % Pass      |
| Plausibility | 403  | 2         | 405   | 100%   | 291  | 0        | 291   | 100%   | 694  | 2    | 696   | 100%        |
| Conformance  | 508  | 2         | 510   | 100%   | 64   | 0        | 64    | 100%   | 572  | 2    | 574   | 100%        |
| Completeness | 268  | 5         | 273   | 98%    | 10   | 0        | 10    | 100%   | 278  | 5    | 283   | 98%         |
| Total        | 1179 | 9         | 1188  | 99%    | 365  | 0        | 365   | 100%   | 1544 | 9    | 1553  | <b>99</b> % |

540 out of 1544 passed checks are Not Applicable, due to empty tables or fields.

4 out of 9 failed checks are SQL errors.

Corrected pass percentage for NA and Errors: 100% (1004/1009).

#### MOVER\_SIS

С

DataQualityDashboard Version: 2.6.1 Results generated at 2024-10-10 12:57:24 in 3 mins

|              |      | ification |       |        | Va   | lidation |       | Total  |      |      |       |        |
|--------------|------|-----------|-------|--------|------|----------|-------|--------|------|------|-------|--------|
|              | Pass | Fail      | Total | % Pass | Pass | Fail     | Total | % Pass | Pass | Fail | Total | % Pass |
| Plausibility | 399  | 6         | 405   | 99%    | 289  | 2        | 291   | 99%    | 688  | 8    | 696   | 99%    |
| Conformance  | 508  | 2         | 510   | 100%   | 64   | 0        | 64    | 100%   | 572  | 2    | 574   | 100%   |
| Completeness | 269  | 4         | 273   | 99%    | 10   | 0        | 10    | 100%   | 279  | 4    | 283   | 99%    |
| Total        | 1176 | 12        | 1188  | 99%    | 363  | 2        | 365   | 99%    | 1539 | 14   | 1553  | 99%    |

784 out of 1539 passed checks are Not Applicable, due to empty tables or fields. 4 out of 14 failed checks are SQL errors. Corrected pass percentage for NA and Errors: 99% (755/765).

#### MOVER\_EPIC

d

DataQualityDashboard Version: 2.6.1 Results generated at 2024-10-10 09:54:22 in 1 hours

|              |      | ification |       |                  | Va   | lidation |       | Total  |      |      |       |                 |
|--------------|------|-----------|-------|------------------|------|----------|-------|--------|------|------|-------|-----------------|
|              | Pass | Fail      | Total | % Pass           | Pass | Fail     | Total | % Pass | Pass | Fail | Total | % Pass          |
| Plausibility | 391  | 14        | 405   | 97%              | 289  | 2        | 291   | 99%    | 680  | 16   | 696   | 98%             |
| Conformance  | 505  | 5         | 510   | <mark>99%</mark> | 64   | 0        | 64    | 100%   | 569  | 5    | 574   | 99%             |
| Completeness | 269  | 4         | 273   | 99%              | 10   | 0        | 10    | 100%   | 279  | 4    | 283   | <del>9</del> 9% |
| Total        | 1165 | 23        | 1188  | 98%              | 363  | 2        | 365   | 99%    | 1528 | 25   | 1553  | 98%             |

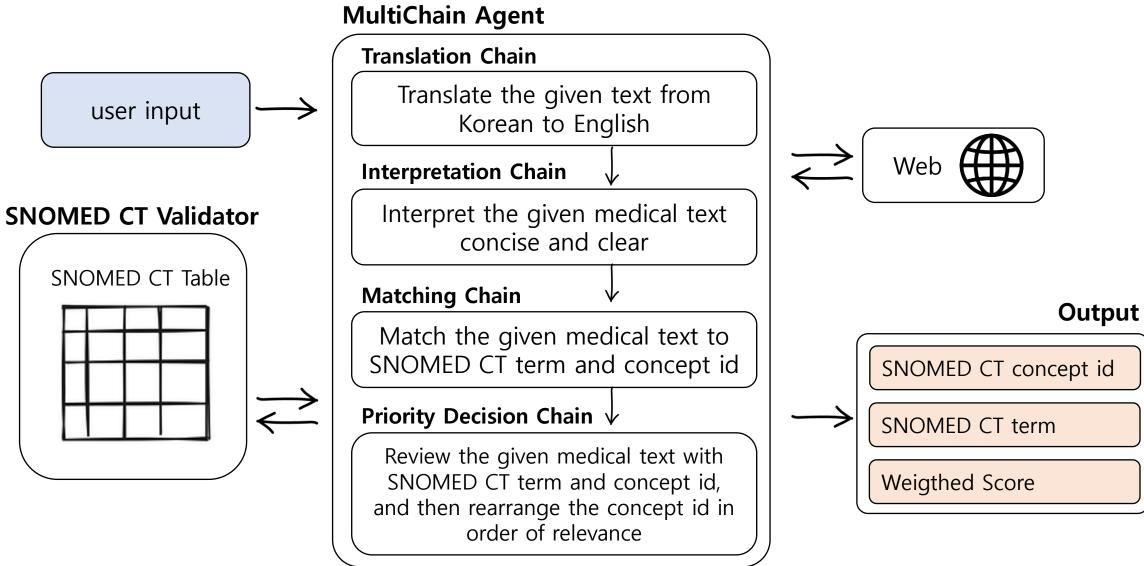
483 out of 1528 passed checks are Not Applicable, due to empty tables or fields.

4 out of 25 failed checks are SQL errors.

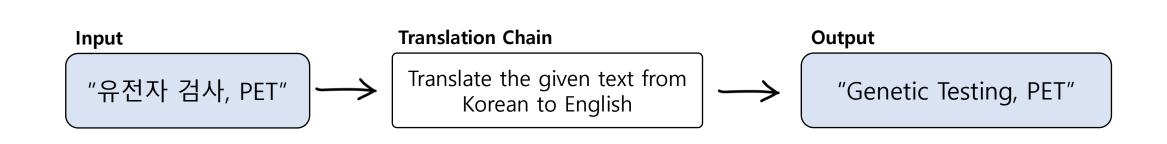
Corrected pass percentage for NA and Errors: 98% (1045/1066).

# **SNOMED-CT Mapping using LLM**

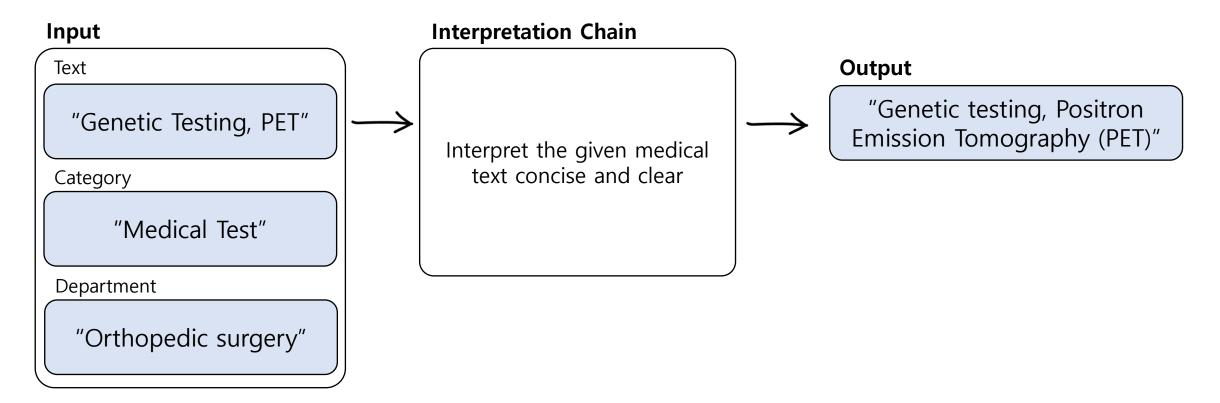
### Architecture



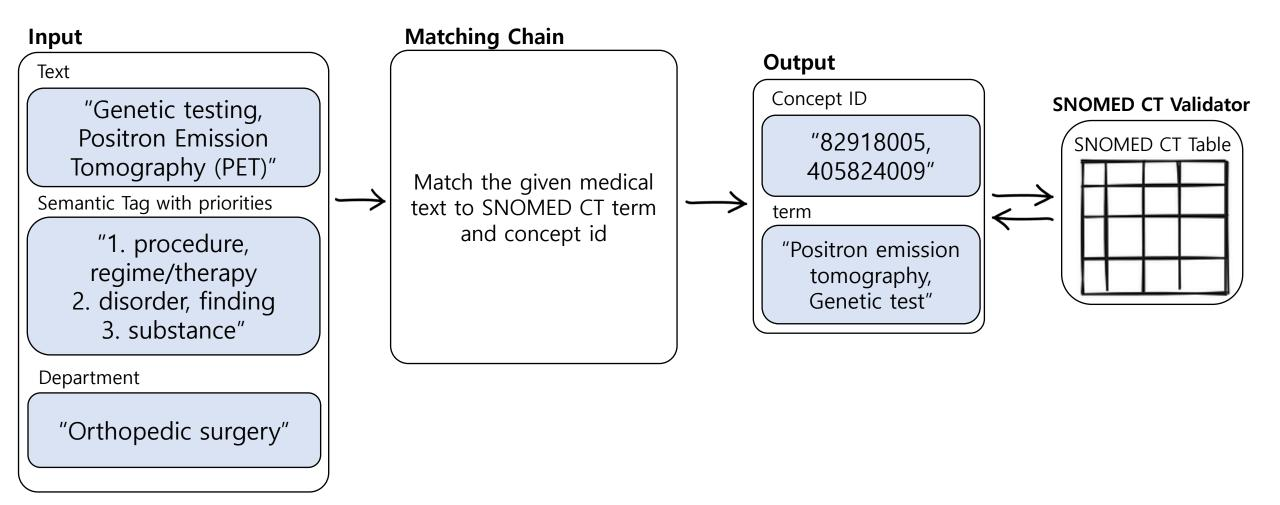
## **Translation Chain**



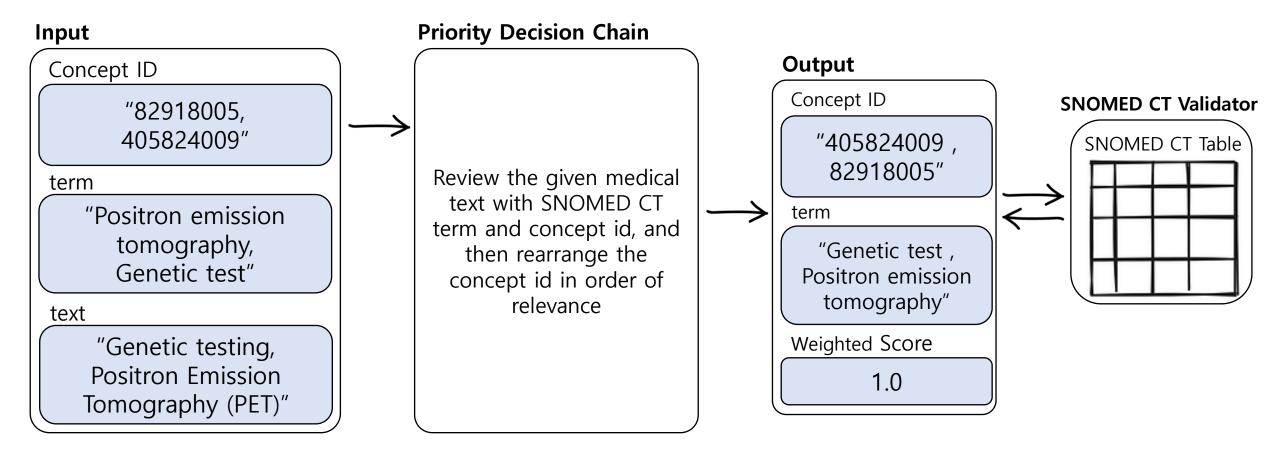
# **Interpretation Chain**



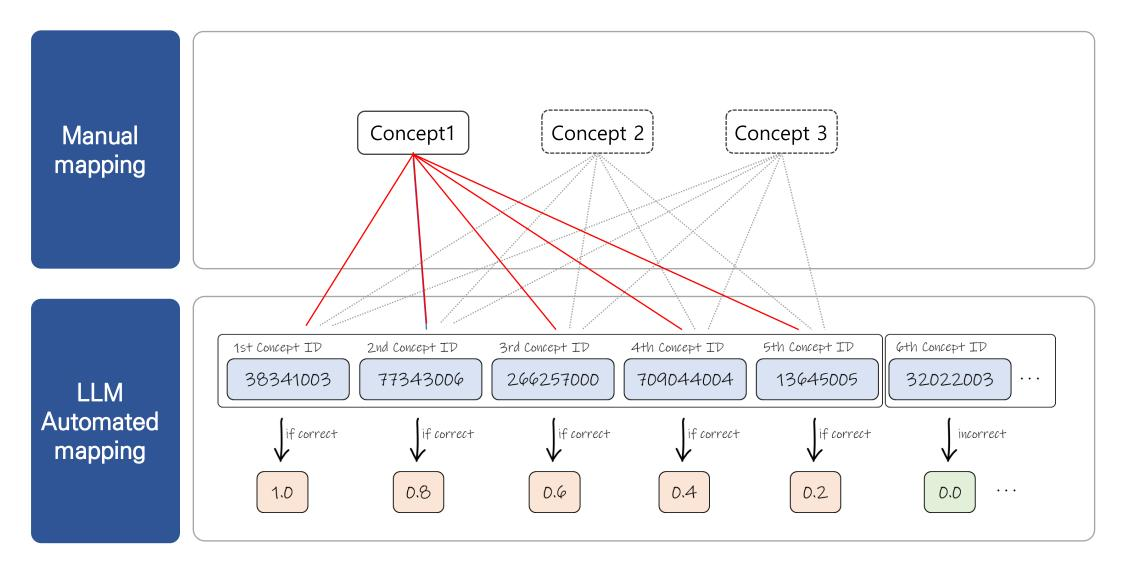
# **Matching Chain**



# **Priority Decision Chain**



## **Evaluation**



## Conclusion

 Anticipate seamless integration of BlendedOR with various OHDSI tools

• Harnessing LLMs for concept mapping in medical text is both promising and essential



## Thank you for your attention!